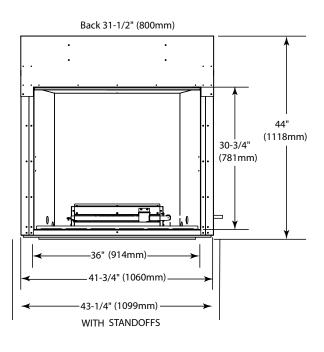
Specifications Courtyard 36

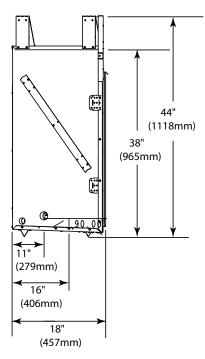


Please consult the manufacturer's installation manual for all details and requirements before making a final design layout decision.

Courtyard 36 Outdoor Gas Fireplace

			i e e e e e e e e e e e e e e e e e e e							
MODEL	FRONT WIDTH		BACK WIDTH		HEIGHT		DEPTH		VIEWING AREA	
ODCOUG-36	Actual	Framing	Actual	Framing	Actual	Framing	Actual	Framing	36" x 30-3/4" (914mm x 781mm)	
	41-3/4" (1060mm)	43-1/2" (1105mm)	31-1/2" (800mm)	43-1/2" (1105mm)	44" (1118mm)	44-1/8" (1121mm)	18" (457mm)	18-1/8" (459mm)		

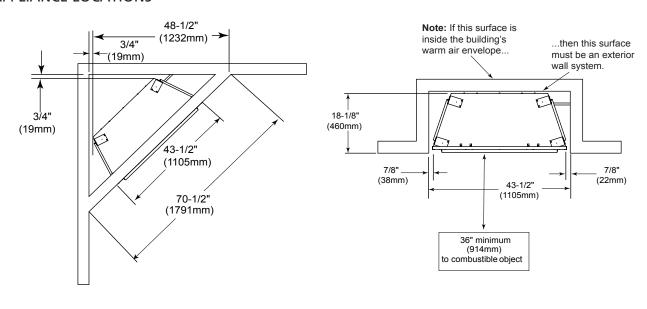




FRONT VIEW

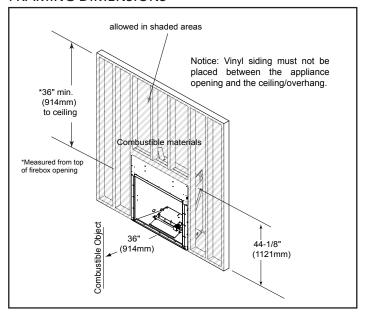
SIDE VIEW

APPLIANCE LOCATIONS

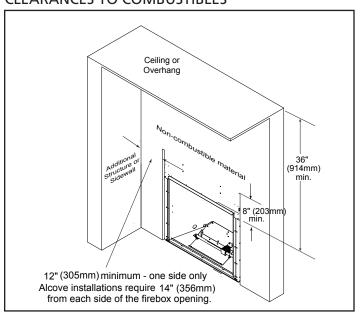


Specifications Courtyard 36

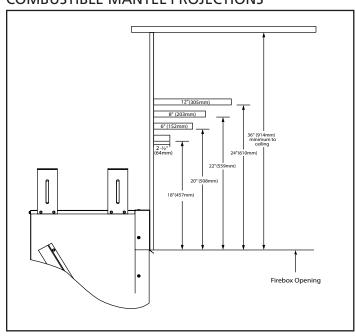
FRAMING DIMENSIONS



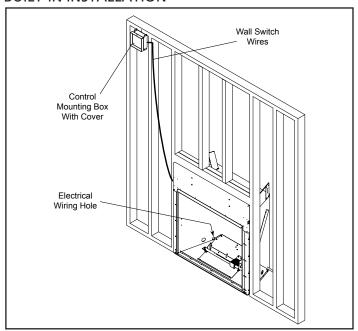
CLEARANCES TO COMBUSTIBLES



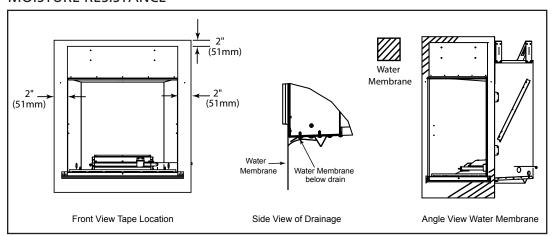
COMBUSTIBLE MANTEL PROJECTIONS



BUILT-IN INSTALLATION



MOISTURE RESISTANCE



PRODUCT LISTING CODES					
US	ANSI Z21.97-2010				
CAN	CR97-003				

Additional information can be found online at www.fireplaces.com.

Product information provided is not complete and is subject to change without notice. Product installation must adhere strictly to instructions accompanying product to avoid risk of fire and potential injury.



